# Spouts and Flow Regulators






# **Chicago Faucets Spouts and Flow Regulators**

Chicago Faucets offers one of the widest selection of spouts in the plumbing industry. From our iconic gooseneck to our versatile double-jointed spout, we've designed our spouts to be interchangeable and fit on any of our products. It's easy to add a new look or change the function of any of your existing Chicago Faucets products.

We also have an extensive line of flow regulator products, including outlets, inlets, adapters and nozzles. With these parts readily available, you can quickly repair or add a new level of water conservation to all of your Chicago Faucets products.

#### Table of Contents



Our double-jointed spout is used with our E31 control valve and E1 outlet for ultimate versatility.

Be sure to visit us on the web at **www.chicagofaucets.com** for the most current product information and our new online Product Configurator.

SPOUTS	4
Gooseneck	5-6
L Type	7
Double-Bend	8
High Arch	8
Double-Jointed	9
S Type	10
Specialty	11
FLOW REGULATORS	12
Aerated Outlets	13
Non-Aerated Outlets	14
Laminar Outlets	14
Laminar Inlets	15
Outlet Adapters	15
Serrated Nozzles	15



www.chicagofaucets.com



**Chicago Faucets Spouts** are available in many distinct styles, in a wide variety of dimensions. You can always find the perfect Chicago Faucets spout to match any application. We even offer a selection of service sink spouts for maintenance applications. Many of our spouts and flow regulators are available in combination. Be sure to visit our website for a complete listing of our spout and flow regulator products.



**Gooseneck Spouts** combine classic, graceful styling with convenience and versatility. These spouts are available in a wide selection of sizes with a choice of spout functionality.

- Swing Spouts 360° rotation
- Restricted Swing Spouts Field adjustable rotation of 70° or 120°
- Rigid / Swing Spouts Field adjustable for 360° rotation or fixed position
- Rigid Spouts Fixed position, no rotation

#### with Atmospheric Vacuum Breaker

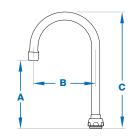
Incorporates an atmospheric vacuum breaker into the spout design

#### **Gooseneck Spouts**

Model	Α	В	С	Outlet Thread		
Swing						
GN10ASWGJKABCP	7″	10″	13-1/2″	13/16" - 24 UNS Male		
GN10BSWGJKABCP	6-7/8″	10″	13-1/2″	3/8"-18 NPSM Female		
GN12ASWGJKABCP	7″	12″	14-1/2″	13/16" - 24 UNS Male		
GN12BSWGJKABCP	6-7/8″	12″	14-1/2″	3/8"-18 NPSM Female		
GN12SWGJKABCP	7″	12″	14-1/2″	Plain		
Spout and Outlet Combina	tion					
GN10AE3SWGJKABCP1	7″	10″	13-1/2″	13/16" - 24 UNS Male		
GN12AE3SWGJKABCP1	7″	12″	14-1/2″	13/16" - 24 UNS Male		
Swing with Atmospher	ic Vacuur	n Breake	r			
GN12BVBSWGJKABCP	6-3/4″	12″	10-3/4″	3/8"-18 NPSM Female		
S4BVBJKABCP	1/4″	4-1/2″	4″	3/8"-18 NPSM Female		
Restricted Swing	Restricted Swing					
GN2ARSJKABCP	6-1/8″	5-1/4″	9-3/4″	13/16" - 24 UNS Male		
GN8ARSJKABCP	6″	8″	11-1/4″	13/16" - 24 UNS Male		

<sup>1</sup>Includes E3 outlet

Many of our spouts and flow regulators are available in combination. Be sure to visit our website for a complete listing of our spout and flow regulator products.

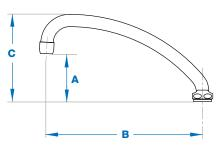


# **Gooseneck Spouts**

Spouts

Model	Α	В	С	Outlet Thread	Model	Α	В	С	Outlet Thread
Rigid/Swing					Rigid/Swing with 1.5 (	GPM Lam	inar Flow	Control I	nsert
GN1AJKABCP	5-7/8″	3-1/2″	8-3/8″	13/16" - 24 UNS Male	GN1AFCJKABCP	5-7/8″	3-1/2″	8-3/8″	13/16" - 24 UNS Male
GN1BJKABCP	5-1/2″	3-1/2″	8-3/8″	3/8" - 18 NPSM Female	GN1FCJKABCP	5-7/8″	3-1/2″	8-3/8″	Plain
GN1JKABCP	5-7/8″	3-1/2″	8-3/8″	Plain	GN1BFCJKABCP	5-1/2″	3-1/2″	8-3/8″	3/8" - 18 NPSM Female
GN2AH13JKABCP	9-3/8″	5-1/4″	13″	13/16" - 24 UNS Male	GN2AFCJKABCP	6-1/8″	5-1/4″	9-3/4″	13/16" - 24 UNS Male
GN2AH17JKABCP	13-3/8″	5-1/4″	17″	13/16" - 24 UNS Male	GN2AH8FCJKABCP	4-3/8″	5-1/4″	8″	13/16" - 24 UNS Male
GN2AH8JKABCP	4-3/8″	5-1/4″	8″	13/16" - 24 UNS Male	GN2BFCJKABCP	5-5/8″	5-1/4″	9-3/4″	3/8" - 18 NPSM Female
GN2AJKABCP	6-1/8″	5-1/4″	9-3/4″	13/16" - 24 UNS Male	GN2FCJKABCP	6-1/8″	5-1/4″	9-3/4″	Plain
GN2BH13JKABCP	9″	5-1/4″	13″	3/8" - 18 NPSM Female	GN2H8FCJKABCP	4-3/8″	5-1/4″	8″	Plain
GN2BH17JKABCP	12-3/4″	5-1/4″	17″	3/8" - 18 NPSM Female	GN2H13FCJKABCP	9-3/8″	5-1/4″	13″	Plain
GN2BH8JKABCP	4″	5-1/4″	8″	3/8" - 18 NPSM Female	GN8AFCE3JKABCP	6″	8″	11-1/4″	13/16" - 24 UNS Male
GN2BJKABCP	5-5/8″	5-1/4″	9-3/4″	3/8" - 18 NPSM Female	GN8AFCJKABCP	6″	8″	11″	13/16" - 24 UNS Male
GN2BJKCTF⁵	5-5/8″	5-1/4″	9-3/4″	3/8" - 18 NPSM Female	GN8BFCJKABCP	5-3/4″	8″	11-1/4″	3/8" - 18 NPSM Female
GN2BJKSAM <sup>6</sup>	5-5/8″	5-1/4″	9-3/4″	3/8" - 18 NPSM Female	GN8FCJKABCP	6-1/8″	8″	11-1/4″	Plain
GN2H13JKABCP	9-3/8″	5-1/4″	13″	Plain	Rigid/Swing with Atmo	spheric \	acuum B	reaker	<u> </u>
GN2H17JKABCP	13-3/8″	5-1/4″	17″	Plain	GN1BVBJKABCP	5-3/4″	4 1/2″	9-1/2″	3/8" - 18 NPSM Female
GN2H8JKABCP	4-3/8″	5-1/4″	8″	Plain	GN1BVBFCJKCP	5-3/4″	4-1/2″	9-1/2″	3/8" - 18 NPSM Female
GN2JKABCP	5-5/8″	5-1/4″	9-3/4″	Plain	GN2BVBFCJKABCP	5-3/4″	6″	9-1/2″	3/8" - 18 NPSM Female
GN8AJKABCP	6″	8″	11-1/4″	13/16" - 24 UNS Male	GN2BVBJKABCP	5-3/4″	6″	9-1/2″	3/8" - 18 NPSM Female
GN8BJKABCP	5-3/4″	8″	11-1/4″	3/8" - 18 NPSM Female	GN8BVBFCJKCP	5-3/4″	8″	9-1/2″	3/8" - 18 NPSM Female
GN8BJKCTF <sup>5</sup>	5-3/4″	8″	11-1/4″	3/8" - 18 NPSM Female	GN8BVBJKABCP	5-3/4″	8″	9-1/2″	3/8" - 18 NPSM Female
GN8JKABCP	6-1/8″	8″	11-1/4″	Plain	Spout and Outlet Combin	ation	I	1	1
Spout and Outlet Combi	nation	1		1	GN1BVBE7JKCP <sup>3</sup>	5-3/4″	4 1/2″	9-1/2″	3/8" - 18 NPSM Female
GN1AE3JKABCP1	5-7/8″	3-1/2″	8-3/8″	13/16" - 24 UNS Male	GN2BVBE2-2JKCP7	5-3/4″	6″	9-1/2″	3/8" - 18 NPSM Female
GN1AE35JKABCP9	5-7/8″	3-1/2″	8-3/8″	13/16" - 24 UNS Male	GN2BVBE3-2JKABCP <sup>3,10</sup>	5-3/4″	8″	9-1/2″	3/8" - 18 NPSM Female
GN1BE4JKABCP <sup>2</sup>	5-1/2″	3-1/2″	8-3/8″	3/8" - 18 NPSM Female	GN2BVBE7JKCP <sup>3</sup>	5-3/4″	6″	9-1/2″	3/8" - 18 NPSM Female
GN2AE1JKABCP <sup>3</sup>	6-1/8″	5-1/4″	9-3/4″	13/16" - 24 UNS Male	GN2BVBE7JKCTF <sup>3</sup>	5-3/4″	6″	9-1/2″	3/8" - 18 NPSM Female
GN2AE29JKABCP4	6-1/8″	5-1/4″	9-3/4″	13/16" - 24 UNS Male	GN2BVBJKCTF <sup>3</sup>	5-3/4″	6″	9-1/2″	3/8" - 18 NPSM Female
GN2AE3JKABCP1	6-1/8″	5-1/4″	9-3/4″	13/16" - 24 UNS Male	GN2BVBJKSAM <sup>6</sup>	5-3/4″	6″	9-1/2″	3/8" - 18 NPSM Female
GN2AE35JKABCP <sup>9</sup>	6-1/8″	5-1/4″	9-3/4″	13/16" - 24 UNS Male	GN8BVBE2-2JKCP7	5-3/4″	8″	9-1/2″	3/8" - 18 NPSM Female
GN2AH13E3JKABCP1	9-3/8″	5-1/4″	13″	13/16" - 24 UNS Male	GN8BVBE3-2JKABCP1	5-3/4″	8″	9-1/2″	3/8" - 18 NPSM Female
GN2AH17E3JKABCP1	13-3/8″	5-1/4″	17″	13/16" - 24 UNS Male	GN8BVBE7JKCP <sup>3</sup>	5-3/4″	8″	9-1/2″	3/8" - 18 NPSM Female
GN2AH8E3JKABCP1	4-3/8″	5-1/4″	8″	13/16" - 24 UNS Male	GN8BVBJKCTF <sup>3</sup>	5-3/4″	8″	9-1/2″	3/8" - 18 NPSM Female
GN2BE3-2JKABCP1	5-5/8″	5-1/4″	9-3/4″	3/8" - 18 NPSM Female	GN10BE7SWGJKCP <sup>3</sup>	6-7/8″	10″	13-1/2″	3/8" - 18 NPSM Female
GN2BE4JKABCP <sup>2</sup>	5-5/8″	5-1/4″	9-3/4″	3/8" - 18 NPSM Female	Rigid	0 1/0	10	10 1/2	0,0 1011 0111 0111
GN2BE7JKABCP <sup>3</sup>	5-5/8″	5-1/4″	9-3/4″	3/8" - 18 NPSM Female	265-002JKABCP	5-3/4″	3-1/2″	8″	13/16" - 24 UNS Male
GN8AE29VPJKABCP4	6″	8″	11-1/4″	Plain	GN10ARGDJKABCP	5-7/8″	10″	12-3/8″	13/16" - 24 UNS Male
GN8AE2JKCP7	6″	8″	11-1/4″	13/16" - 24 UNS Male	GN10BRGDJKABCP	5-7/8″	10″	12-3/8″	3/8" - 18 NPSM Female
GN8AE3JKABCP1	6″	8″	11-1/4″	13/16" - 24 UNS Male	GN12ARGDJKABCP	5-7/8″	12″	13-3/8″	13/16" - 24 UNS Male
GN8AE35JKABCP <sup>9</sup>	6″	8″	11-1/4″	13/16" - 24 UNS Male	GN1ARGDJKABCP	5-7/8″	3-1/2″	8-3/8″	13/16" - 24 UNS Male
GN8BE1MJKABCP <sup>8</sup>	5-3/4″	8″	11-1/4″	3/8" - 18 NPSM Female	GNRGD1JKABCP	6-1/4″	3-1/2″	8-1/2″	13/16" - 24 UNS Male
GN8BE4JKABCP <sup>2</sup>	5-3/4″	8″	11-1/4″	3/8" - 18 NPSM Female	GNRGD2JKABCP	5-1/4″	6-3/8″	10″	13/16" - 24 UNS Male
GN8BE7JKCP <sup>3</sup>	5-3/4″	8″	11-1/4″	3/8" - 18 NPSM Female	Rigid with Atmospheric		I		
	1 - 5, .		L		GN12BVBRGDJKABCP	5-5/8″	12"	9-5/8″	3/8" - 18 NPSM Female

<sup>1</sup>Includes E3 outlet. <sup>2</sup>Includes E4 outlet. <sup>9</sup>Includes E7 outlet. <sup>4</sup>Includes E29 outlet. <sup>5</sup>Tin lined. <sup>6</sup>Satin finish. <sup>7</sup>Includes E2 outlet. <sup>8</sup>Includes E1 outlet. <sup>9</sup>Includes E35 outlet. <sup>10</sup>Includes E3-2 outlet



L Type Spouts

Model	Α	В	С	Outlet Thread
Swing				
L12LEOJKAB	2-7/8″	12″	4-5/8″	13/16" - 24 UNS Male
L15JKABCP	2-1/4″	14″	4-5/8″	13/16" - 24 UNS Male
L8LEOJKAB	3-5/16″	8″	4-3/8″	13/16" - 24 UNS Male
L9LEOJKAB	4″	9-1/2″	6-1/2″	13/16" - 24 UNS Male
Spout and Outlet Com	bination			1
L12E1JKABCP1	2-1/16″	12″	4-5/8″	13/16" - 24 UNS Male
L12E31JKABCP <sup>2</sup>	7/8″	12″	4-5/8″	13/16" - 24 UNS Male
L12JKABCP <sup>3</sup>	2-3/8″	12″	4-5/8″	13/16" - 24 UNS Male
L15E1JKABCP1	2-11/16″	14″	4-5/8″	13/16" - 24 UNS Male
L6JKABCP <sup>3</sup>	3-1/8″	5″	4-5/8″	3/8" - 18 NPSM Female
L8E1JKABCP1	3-1/16″	8″	4-3/8″	13/16" - 24 UNS Male
L8JKABCP <sup>3</sup>	2-7/8″	8″	4-3/8″	13/16" - 24 UNS Male
L9E1JKABCP1	3-1/2″	9-1/2″	6-1/2″	13/16" - 24 UNS Male
L9E35JKABCP7	3-5/8″	9-1/2″	6-1/2″	13/16" - 24 UNS Male
L9JKABCP <sup>3</sup>	3-3/4″	9-1/2″	6-1/2″	13/16" - 24 UNS Male
Swing with Atmosp	heric Vacu	um Break	er	1
L5VBJKCP	1″	5-3/4″	4″	3/4" - 14 Male Hose
L5VBJKRCF <sup>6</sup>	1″	5-3/4″	4″	3/4" - 14 Male Hose
L6BVBJKABCP	1/4″	6″	4″	3/8" - 18 NPSM Female
L6BVBJKRCF <sup>6</sup>	1/4″	6″	4″	3/8" - 18 NPSM Female
L8BVBJKABCP	1/4″	8″	4″	3/8" - 18 NPSM Female
Spout and Outlet Com	bination			
L8BVBE2-2JKCP4	1/2″	8″	4″	3/8" - 18 NPSM Female
L8BVBE3-2JKABCP <sup>3</sup>	1/4″	8″	4″	3/8" - 18 NPSM Female
L8BVBE7JKCP5	1/4″	8″	4″	3/8" - 18 NPSM Female
Restricted Swing				
L9ARSJKABCP	3-5/8″	9-1/2″	6-1/2″	13/16" - 24 UNS Male
Swing Tube Spout wit	th Integral F	lange		
1888-001KJKABCP	3-7/8″	9-1/2″	6-3/8″	13/16" - 24 UNS Male

<sup>1</sup>Includes E1 outlet. <sup>2</sup>Includes E31 control valve. <sup>3</sup>Includes E3 outlet. <sup>4</sup>Includes E2 outlet. <sup>5</sup>Includes E7 outlet. <sup>6</sup>Rough chrome finish. <sup>7</sup>Includes E35 outlet.

**L Type Spouts** feature classic sink spout styling in sizes from 8" to 12". Choose from full swing, restricted swing, or vacuum breaker spouts.

Swing Spouts 360° rotation

Restricted Swing Spouts Field adjustable rotation of 70° or 120°

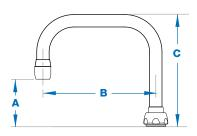
#### with Atmospheric Vacuum Breaker

Incorporates an atmospheric vacuum breaker into the spout design

7

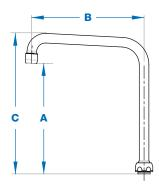


**Double-Bend Spouts** are a convenient solution for fast-fill applications, available in 6-1/4<sup>rd</sup> spout size.



# **Double-Bend Spouts**

Model	A	В	С	Outlet Thread
Rigid/Swing				
DB6AJKABCP	3-1/8″	6-1/4″	6-3/8″	13/16" - 24 UNS Male
DB6AE35JKABCP⁵	3-1/8″	6-1/4″	6-3/8″	13/16" - 24 UNS Male
DB6FCJKABCP <sup>3</sup>	3-1/8″	6-1/4″	6-3/8″	Plain
DB6JKABCP	3-1/8″	6-1/4″	6-3/8″	Plain
Spout and Outlet Combir	nation			
DB6AE1JKABCP1	3-1/8″	6-1/4″	6-3/8″	13/16" - 24 UNS Male
DB6AE3JKABCP <sup>2</sup>	3-1/8″	6-1/4″	6-3/8″	13/16" - 24 UNS Male
DB6AE3VPJKABCP <sup>4</sup>	3-1/8″	6-1/4″	6-3/8″	13/16" - 24 UNS Male



## **High Arch Spouts**

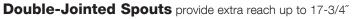
Model	A	В	С	Outlet Thread
Restricted Swing				
HA8ARSJKABCP	8-3/8″	8″	10″	13/16" - 24 UNS Male
Rigid/Swing				
HA8AJKABCP	8-3/8″	8″	10″	13/16" - 24 UNS Male
Spout and Outlet Combin	nation			
HA8AE3JKABCP <sup>2</sup>	8-3/8″	8″	10″	13/16" - 24 UNS Male
HA8AE3VPJKABCP <sup>2</sup>	8-3/8″	8″	10″	13/16" - 24 UNS Male
HA8AE35JKABCP⁵	8-3/8″	8″	10″	13/16" - 24 UNS Male

<sup>1</sup>Includes E1 outlet. <sup>2</sup>Includes E3 outlet. <sup>3</sup>Includes 1.5 GPM laminar flow control insert. <sup>4</sup>Includes E3VP outlet. <sup>5</sup>Includes E5 outlet.

**High Arch Spouts** provide distinct styling, with maximum clearance above the sink.

в





- ideal for food service applications.

# Swing Spouts 360° rotation

Restricted Swing Spouts Field adjustable rotation of 70° or 120°

#### with Atmospheric Vacuum Breaker

Incorporates an atmospheric vacuum breaker into the spout design

## **Double-Jointed Spouts**

Model	A	В	С	Outlet Thread
Swing				
DJ13LEOJKAB	2-1/4″	13″	3-7/8″	13/16" - 24 UNS Male
DJ18LEOJKAB	2-1/4″	17-3/4″	3-7/8″	13/16" - 24 UNS Male
Spout and Outlet Combin	nation			
DJ13E1JKABCP1	2-1/4″	13″	3-7/8″	13/16" - 24 UNS Male
DJ13E35JKABCP⁵	2-1/4″	13″	3-7/8″	13/16" - 24 UNS Male
DJ13JKABCP <sup>2</sup>	2-1/4″	13″	3-7/8″	13/16" - 24 UNS Male
DJ13JKABRCF <sup>2, 3</sup>	2-1/4″	13″	3-7/8″	13/16" - 24 UNS Male
DJ18E1JKABCP1	2-1/4″	17-3/4″	3-7/8″	13/16" - 24 UNS Male
DJ18E31JKABCP4	2-1/4″	17-3/4″	3-7/8″	13/16" - 24 UNS Male
DJ18E35JKABCP⁵	2-1/4″	17-3/4″	3-7/8″	13/16" - 24 UNS Male
DJ18JKABCP <sup>2</sup>	2-1/4″	17-3/4″	3-7/8″	13/16" - 24 UNS Male
DJ18JKABRCF <sup>2, 3</sup>	2-1/4″	17-3/4″	3-7/8″	13/16" - 24 UNS Male
DJ21JKABCP1	n/a	21-1/4″	n/a	13/16" - 24 UNS Male
DJ24JKABCP1	n/a	23-3/4″	n/a	13/16" - 24 UNS Male
DJ26JKABCP1	n/a	25-3/4″	n/a	13/16" - 24 UNS Male
Swing with Atmosphe	eric Vacu	um Break	er	
DJ13BVBJKABCP <sup>2</sup>	2-3/8″	13″	6-1/8″	3/8" - 18 NPSM Female
DJ18BVBJKABCP <sup>2</sup>	2-1/4″	17-3/4″	3-7/8″	3/8" - 18 NPSM Female

<sup>1</sup>Includes E1 outlet. <sup>2</sup>Includes E3 outlet. <sup>3</sup>Rough chrome finish. <sup>4</sup>Includes E31 outlet. <sup>5</sup>Includes E35 outlet.

9



**S Type Spouts** provide conventional swing operation, 6" spout length.

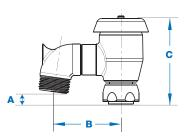
Swing Spouts 360° rotation

# S Type Spouts

Model	A	В	С	Outlet Thread
Swing				
S6LEOJKAB	1″	6″	1-5/8″	13/16" - 24 UNS Male
Spout and Outlet Combin	nation			
S6E1JKABCP1	1-1/4″	6″	1-5/8″	13/16" - 24 UNS Male
S6E2JKABCP <sup>2</sup>	1-1/2″	6″	1-5/8″	13/16" - 24 UNS Male
S6E31JKABCP <sup>3</sup>	4-3/4″	6″	1-5/8″	13/16" - 24 UNS Male
S6JKABCP <sup>4</sup>	1-3/8″	6″	1-5/8″	13/16" - 24 UNS Male
S6JKABRCF <sup>4, 5</sup>	1-3/8″	6″	1-5/8″	13/16" - 24 UNS Male

<sup>1</sup>Includes E1 outlet. <sup>2</sup>Includes E2 outlet. <sup>3</sup>Includes E31 outlet. <sup>4</sup>Includes E3 outlet. <sup>5</sup>Rough chrome finish.





**Specialty Spouts** are ideal for a variety of unique applications, including service and maintenance areas. Available features include pail hooks and wall flanges.

# Specialty Spouts

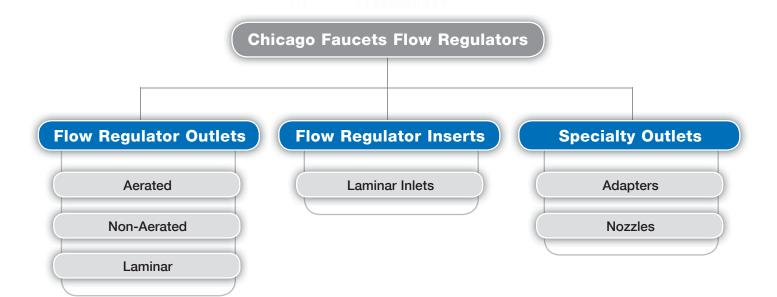
Model	Α	В	С	Outlet Thread		
Rigid Atmospheric Va	cuum Br	eaker Spo	out with I	Pail Hook		
305-SVBJKCP	1/2″	2-3/8″	3-1/8″	3/4" - 11-1/2 Male Hose		
305-SVBJKRCF1	1/2″	2-3/8″	3-1/8″	3/4" - 11-1/2 Male Hose		
Wall Mount Rigid Sho	rt Spout	with Wall	Flange			
781-001KJKCP	1-1/8″	2-3/8″	n/a	3/4" - 11-1/2 Male Hose		
Wall Mount Rigid Sho	rt Spout	with Wall	Flange a	nd Pail Hook		
782-001KJKCP	1-3/8″	5-3/4″	n/a	3/4" - 11-1/2 Male Hose		
782-001KVBJKCP	1/4″	8″	3-1/8″	3/4" - 11-1/2 Male Hose		
<b>Rigid Spout with Pail</b>	Hook and	d Pipe Su	oport			
814-SJKCP	3/4″	7-1/8″	2-3/8″	3/4" - 11-1/2 Male Hose		
814-SVBJKCP	1/4″	7-1/8″	3-1/8″	3/4" - 11-1/2 Male Hose		
815-SJKCP	3/4″	7-1/2″	2-3/8″	3/4" - 11-1/2 Male Hose		
815-SVBJKCP	1/4″	7-1/2″	3-1/8″	3/4" - 11-1/2 Male Hose		
Rigid Vacuum Breaker S	Rigid Vacuum Breaker Spout with Pail Hook					
897-SJKCP	1-3/8″	5-3/4″	3-1/8″	3/4"- 11-1/2 Male Hose		
897-SJKRCF1	1-3/8″	5-3/4″	3-1/8″	3/4" - 11-1/2 Male Hose		

<sup>1</sup>Rough chrome finish





**Flow Regulators** Chicago Faucets offers one of the widest selections of flow regulating devices in the industry. Aerated, laminar, and spray streams, as well as outlets for full flow applications, are designed to work perfectly with all of our products. Our flow regulating products are available with a wide selection of flow rates – from full flow for fast filling to 0.35 GPM for outstanding water conservation. We've organized our flow regulators into 3 major categories to help you choose the best product for your application. Products from each category are presented on the following pages. Be sure to visit our website for a complete listing of our flow regulator products.



#### Flow Regulators

#### Stream Types



#### **Aerated Stream**

Aerator outlets introduce air into the water stream to produce a larger white stream soft to the touch and non-splashing. They are frequently used in many lavatory and sink applications.



#### **Laminar Stream**

Laminar stream straighteners produce a non-aerated water stream. This crystal clear, non-splashing stream is ideal for high flow applications or facilities where an air/water mix is not desirable.



#### **Spray Stream**

Spray stream outlets produce a miniature shower pattern to provide full coverage of the hands during washing. Sprays are recommended for use in public lavatories.

#### Flow Regulator Outlets

#### **Aerated Outlets**

Model	Thread	GPM @ 60 psi					
	Vandal Resistant						
E12VPJKABCP	13/16" - 27 UNS Male	2.2					
E34VPJKABCP	13/16" - 27 UNS Male	1.5					
E35VPJKABCP	13/16" - 24 UNS Female	1.5					
E3VPJKABCP	13/16" - 24 UNS Female	2.2					
E19JKABCP	13/16" - 24 UNS Female with anti-hose flange	2.2					
E3-2VPJKABCP	E3 with 3/8" - 18 NPSM Male adapter	2.2					
	Standard						
E12JKABCP	13/16" - 27 UNS Male	2.2					
E3-2JKABCP	E3 with 3/8" - 18 NPSM Male adapter	2.2					
E3-2JKSAM	3/8" - 18 NPSM Male, Satin Finish	2.2					
E3-3JKABCP	E3 with 3/8" - 18 NPSM Female Inlet adapter	2.2					
E34JKABCP	13/16" - 27 UNS Male	1.5					
E35JKABCP	13/16" - 24 UNS Female	1.5					
E3JKABCP	13/16" - 24 UNS Female	2.2					
	Spray						
E25JKABCP	13/16" - 24 UNS Female	2.2					





E35VPJKABCP







E12JKABCP

E3-2JKABCP





www.chicagofaucets.com 13

## Flow Regulator Outlets

#### **Non-Aerated Outlets**

Model	Thread	GPM @ 60 psi				
Full Flow						
E1JKABRCF	13/16" - 24 UNS Female	Full Flow				
E1MJKABRCF	3/8" - 18 NPSM Male	Full Flow				
	Spray					
E15JKABCP	13/16" - 27 UNS Male	1.5				
E4FJKABCP	3/8" - 18 NPSM Female	1.5				
E4JKABCP	3/8" - 18 NPSM Male	1.5				
E4JKABRCF	3/8" - 18 NPSM Male	1.5				
E21JKABCP	9/16" - 18 NPSM Male	1.5				
E2605-5JKABCP	13/16" - 24 UNS Female	0.5				
E2605JKABCP	13/16" - 27 UNS Male	0.5				
E26-5JKABCP	13/16" - 24 UNS Female	1.0				
E26JKABCP	13/16" - 27 UNS Male	1.0				
E38JKABCP	13/16" - 24 UNS Female	0.35				
E39JKABCP	13/16" - 27 UNS Male	0.35				
	Spray - Vandal Resistant					
E2805-5JKABCP	13/16" - 24 UNS Female	0.5				
E2805JKABCP	13/16" - 27 UNS Male	0.5				
E28-5JKABCP	13/16" - 24 UNS Female	1.0				
E28JKABCP	13/16" - 27 UNS Male	1.0				
E38VPJKABCP	13/16" - 24 UNS Female	0.35				
E39VPJKABCP	13/16" - 27 UNS Male	0.35				
E60VPJKABCP	13/16" - 27 UNS Male, Antimicrobial	0.5				
E61VPJKABCP	13/16" - 24 UNS Female, Antimicrobial	0.5				

### **Laminar Outlets**

Model	Thread	GPM @ 60 psi
E29VPJKABCP	13/16" - 24 UNS Female	2.2
E32VPJKABCP	13/16" - 27 UNS Male	2.2
E36VPJKABCP	13/16" - 24 UNS Female	1.5
E37VPJKABCP	13/16" - 27 UNS Male	1.5
E62VPJKABCP	13/16" - 27 UNS Male, Antimicrobial	1.5
E63VPJKABCP	13/16" - 24 UNS Female	1.5
E64VPJKABCP	13/16" - 27 UNS Male	1.0
E65VPJKABCP	13/16" - 24 UNS Female	1.0
E66VPJKABCP	13/16" - 27 UNS Male	0.5
E67VPJKABCP	13/16" - 24 UNS Female	0.5
	Standard	
E29JKABCP	13/16" - 24 UNS Female	2.2
E32JKABCP	13/16" - 27 UNS Male	2.2
E36JKABCP	13/16" - 24 UNS Female	1.5
E37JKABCP	13/16" - 27 UNS Male	1.5
E70JKABCP	13/16" - 27 UNS Male	0.5
E72JKABCP	13/16" - 24 UNS Female	0.5
E73JKABCP	13/16" - 24 UNS Female	1.0
E74JKABCP	13/16″ - 27 UNS Male	1.0









E15JKABCP

Flow

Regulators

E4JKABCP E4FJKABCP

E21JKABCP

E1MJKABRCF







E26-5JKABCP

E2605-5JKABCP

E2605JKABCP

E1JKABRCF



E2805-5JKABCP



E36VPJKABCP







E29JKABCP







E2805JKABCP

14 www.chicagofaucets.com

# Flow Regulator Inserts

#### Laminar Inlets

Model	Spout/Product	GPM @ 60 psi	
50-042KJKABNF	For Gooseneck and Double-Bend Spouts	1.5	
50-043KJKABNF	For Gooseneck and Double-Bend Spouts	1.5	
50-046KJKABNF	For Gooseneck and Double-Bend Spouts	0.5	
50-047KJKABNF	For Vacuum Breaker Spouts	1.6	
50-048KJKABNF	For Gooseneck and Double-Bend Spouts	2.0	
1020-034KJKABNF	For Gooseneck and Double-Bend Spouts	1.0	



### Flow Regulators

# **Specialty Outlets**

## **Outlet Adapters**

Model	Inlet	Outlet
K1JKABCP	13/16" - 24 NPSM Female	3/8" - 18 NPSM Female
K2JKABRCF	3/8" - 18 NPSM Male	13/16" - 24 NPSM Male
K3JKABCP	3/4" - 11 1/2 Female Hose	13/16" - 24 NPSM Male
K4JKABCP	13/16" - 24 NPSM Female	55/64" - 27 UNS Male
1-159JKCP	13/16" - 24 UNS Female	n/a
E2-2JKRCF	3/8" - 18 NPSM Male	3/4" - 14 Male Hose
E2JKRCF	13/16" - 24 UNS Female	3/4" - 14 Male Hose
E20JKCP	3/8" - 18 NPT Male	3/8" - 18 NPSM Female
E31JKABCP	13/16" - 24 UNS Female	E1 Quixtop
Vacuum Breaker		
E22JKCP	3/8" - 18 NPT Male	3/8" - 18 NPT Female
E22JKTPF	3/8" - 18 NPT Male, Tin Plated	3/8" - 18 NPT Female, Tin Plated
E23JKABCP	3/8" - 18 NPT Female	3/8" - 18 NPT Male
E27JKCP	3/4" Hose Thread Female, 3/4" - 11-1/2 Female Hose	3/4" - 11-1/2 Male Hose







#### K1JKABCP

K4JKABCP





1-159JKCP

E2JKRCF

E22JKCP



E23JKABCP



### **Serrated Nozzles**

Model	Inlet
E17JKCEF	Aspirator Pump Serrated Nozzle, Male
E17JKRCF	Aspirator Pump Serrated Nozzle, Male
E7FCJKCP	Serrated Hose Nozzle, Male, 0.74 GPM Flow Control
E7JKCP	Serrated Hose Nozzle, Male
E7JKCEF	Serrated Hose Nozzle, Male
E7JKCTF	Serrated Hose Nozzle, Male, Tin Lined
E7JKSAM	Serrated Hose Nozzle, Male, Satin Finish
E7JKSMT	Serrated Hose Nozzle, Male, Satin Exterior, Tin Lined
E7TCJKCP	Serrated Hose Nozzle, Male With Check Valve
E7TCJKSAM	Serrated Hose Nozzle, Male With Check Valve, Satin Finish
E7TJKCEF	Serrated Hose Nozzle, Male
E7TJKCP	Serrated Hose Nozzle, Male
E7TJKSAM	Serrated Hose Nozzle, Male, Satin Finish
E7XTJKCP	30 Degree Angled Serrated Nozzle, Male
E7XTJKCTF	30 Degree Angled Serrated Nozzle, Male, Tin Lined
E7XTJKSAM	30 Degree Angled Serrated Nozzle, Male, Satin Finish







E17JKRCF







We are a member of the U.S. Green Building Council and support the Leadership in Energy and Environmental Design (LEED) Green Building Rating System<sup>™</sup>, to measure the efficiency and sustainability of buildings in the U.S. and Canada. If you are trying to achieve LEED Certification for your building, our low-flow outlets, metering cartridges, and sensoroperated faucets can contribute points in these areas: Water Efficiency Credit 2: Innovative Wastewater Technologies and Water Efficiency Credit 3: Water Use Reduction



We are proud to be a partner with WaterSense®, sponsored by the EPA and designed to protect the future of our nation's water supply by promoting efficiency and enhancing the market for water efficient products, programs, and practices.



We are a charter sponsor of the Alliance for Water Efficiency, a non-profit organization that is dedicated to the efficient and sustainable use of water. It brings together a diverse range of stakeholders to advocate water efficiency and conservation.



offering a complete range of products for schools, laboratories, hospitals, office buildings, food service, airports, and sports facilities. Whatever your requirements may be, Chicago Faucets offers standard and made-to-order products that are designed to meet any commercial application.

Chicago Faucets, a member of the Geberit Group, is the leading brand of commercial faucets and fittings in the United States,

The Chicago Faucet Company 2100 South Clearwater Drive Des Plaines, IL 60018 Phone: 847/803-5000 Fax: 847/803-5454 Technical: 800/832-8783 www.chicagofaucets.com